

COURT OF CHANCERY State of Delaware

2023 Annual Report Statistical Information

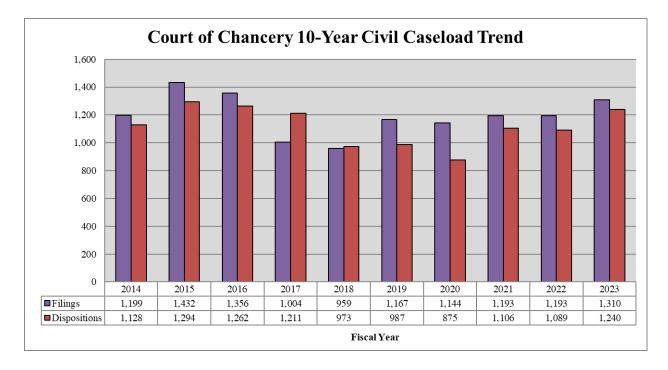
COURT OF CHANCERY

	Caseload Comparison - F	Fiscal Years 20	22-2023 - Civil	Filings
	2022	2023	Change	% Change
State	1,193	1,310 *	117	9.8%

^{*}Previous FYs reactivated cases were included in this count. Beginning FY23 they were excluded. FY23 saw 52 reactivated cases

Caseloa	nd Comparison - Fis	scal Years 2022	-2023 - Civil Dis	positions
	2022	2023	Change	% Change
State	1,089	1,240	151	13.9%

Source: Registers in Chancery; Administrative Office of the Courts.

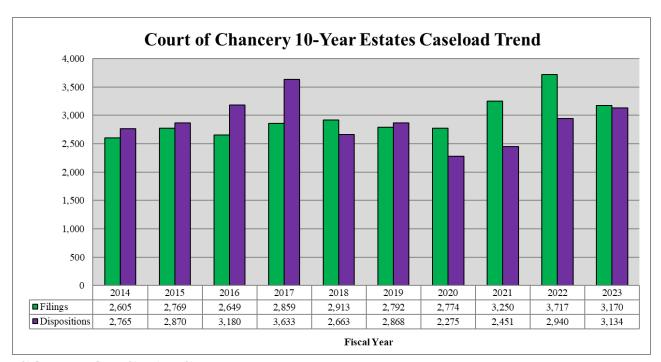


COURT OF CHANCERY

	Caseload Comparison	- Fiscal Years	2022-2023 - Est	ates Filings
	2022	2023	Change	% Change
State	3,717	3,170	-547	-14.7%

Caseload	d Comparison - Fisc	al Years 2022-2	2023 - Estates Di	ispositions
	2022	2023	Change	% Change
State	2,940	3,134	194	6.6%

Source: Register of Wills; Administrative Office of the Courts.



COURT OF CHANCERY

Caseload Comparison - Fiscal Years 2022-2023 - Miscellaneous Matters Filings					
	2022	2023	Change	% Change	
State	326	377	51	15.6%	

Caseload Comparison - Fiscal Years 2022-2023 - Miscellaneous Matters Dispositions					
	2022	2023	Change	% Change	
State	383	311	-72	-18.8%	

Source: Register in Chancery; Administrative Office of the Courts.

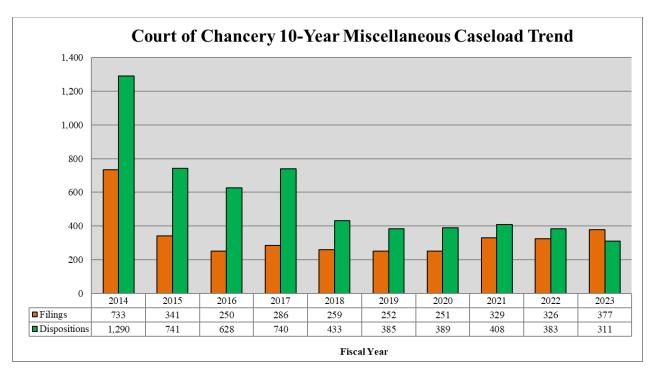
COURT OF CHANCERY

Caseload Breakdown - Fiscal Year 2023 - Miscellaneous Matters Filings										
	Guardians Minors		Guardia Infir		Trus	ts	Other M	latters	Tota	1
State	40 1	10.6%	290	76.9%	46	12.2%	1	0.3%	377	100%

Caseload Breakdown - Fiscal Year 2023 - Miscellaneous Matters Dispositions							
	Guardians for Minors	Guardians for Infirm	Trusts	Other Matters	Total		
State	105 33.8%	191 61.4%	12 3.9%	3 1.0%	311 100%		

Source: Register in Chancery; Administrative Office of the Courts.

Percentages may not total 100 due to rounding.



COURT OF CHANCERY

Caselo	ad Comparison - Fisc	cal Years 2022-	2023 - Total Cas	se Filings*
	2022	2023	Change	% Change
State	5,236	4,857	-379	-7.2%

Caseload C	Comparison - Fisca	l Years 2022-20	023 - Total Cas	e Dispositions*
	2022	2023	Change	% Change
State	4,412	4,685	273	6.2%

^{*}Total includes Civil, Miscellaneous, and Estates.

Source: Registers in Chancery; Registers of Wills; Administrative Office of the Courts.

